
# minimax line genius range









#### minimax

the passion that deserves professional products.

minimax is the line of professional machines for hobbyists and woodworkers, a point of reference for over 40 years worldwide.

SCM's objective is to guarantee customers high quality technologies which meet their requirements in such a way as to make SCM the partner for any needs.

# genius

All the minimax quality at the more accessible price.





# App Thundercut

### Technology at your fingertips


SCM Thundercut is the Optimizer/Sequencer App for mobile devices, that allows to optimize the panel surface and guides the operator through the cutting sequence.

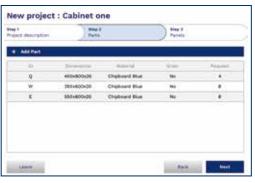
High cut speed execution, less material waste and mistake odds minimized, even for not skilled workers!

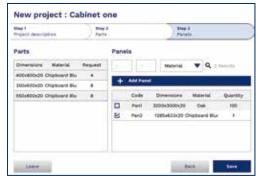
Download it now from the AppStore and Google Play:













You can manage your circular saws fleet, the material warehouse and many project you are working on.





The 3D sequencer, thanks to its simple and clear design, suggest the ideal settings of the machine for every single cut to be executed.

The App is available for circular saws, circular saws with movable blade unit, saw-shaper combination machines and universal combination machines (you will find the QR code to activate the App in each new machine).



## genius universal combined machines c 30g c 26g



		c 30g	c 26g
Planer useful working width	mm	300	260
Total length of surfacing tables	mm	1200	1040
Max. saw blade diameter	mm	250	250
Squaring stroke	mm	1200	1200
Max. spindle length	mm	75	75
Three-phase motors starting from	kW/Hz	1,8 (2,2) / 50 (60)	1,8 (2,2) / 50 (60)
Find the complete technical specification at page 12			





Saw Unit cutting precision





Surfacing Planer fully equipped Thicknessing Planer practical and ergonomic Spindle Moulder flexibility





**Mortiser** functional



SCM Thundercut Optimizer/ Sequencer App

The practical and compact woodworking machines with all the Minimax quality at the more accessible price, ideal for demanding DIY woodworkers and craftsmen.

genius combined machines circular saw
fs 30g
st 1g surfacing-thicknessing planer
saw-spindle moulder
sc 1g circular saw





		fs 30g	st 1g	sc 1g
Planer useful working width	mm	300	-	-
Total length of surfacing tables	mm	1200	-	-
Max. saw blade diameter	mm	-	250	250
Squaring stroke	mm	-	1200	1200
Max. spindle length	mm	-	75	-
Three-phase motors starting from	kW/Hz	1,8 (2,2) / 50 (60)	1,8 (2,2) / 50 (60)	1,8 (2,2) / 50 (60)
Find the complete technical specification at page 12				





Saw Unit cutting precision





Surfacing Planer<br/>fully equippedThicknessing Planer<br/>practical and ergonomicSpindle Moulder<br/>flexibility





**Mortiser** functional



SCM Thundercut Optimizer/ Sequencer App

# **genius** operating groups



#### cutting precision

#### Saw Unit.

Tilting saw unit with a 250 mm blade and a maximum blade projection from table at 90° of 80 mm. The saw unit can be raised and tilted using convenient hand-wheels. The anodized aluminum sliding table, with a 1200 mm stroke, slides next to the blade, thus ensuring better cutting precision.

#### practical and ergonomic

#### Thicknessing Planing.

To keep the machine compact and make machining easier, the surfacing

#### functional and customisable

A machine even more versatile: with the practical **mortiser** (option) drilling holes or mortises are easily done.







#### safety first

Genius machines have many **safety devices according to CE norms**, as like as the spindle moulder guard for curved profiles and moulding shapes.

#### fully equipped

#### Surfacing Planing.

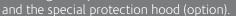
The planer unit has a cutter block with 2 re-usable knives (the "Tersa" disposable knives system with 3 knives and rapid clamping is available as an option). Genius machines also have saw-planer fences with an anodized aluminum extrusion and a support with clamp for fast positioning.




#### flexibility

#### Spindle Moulder.

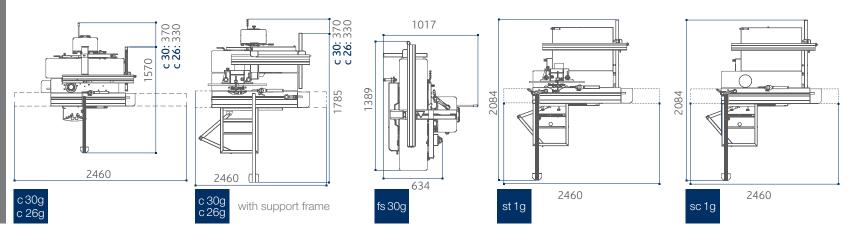
Maximum flexibility in spindle moulder tool use, with the unit with 2 speed (5000/7500 rpm). The machines have a spindle moulder fence with micrometric adjustment, a feature which is particularly useful on profiling jobs. Tenoning is easy too, thanks to the aluminum sliding table, the right speed setting







## genius dimensions and technical data





		c 30g	c 26g	fs 30g	st 1g	sc 1g
planer						
Working width	mm	300	260	300	-	-
Cutter block diameter (mm)/no. of standard knives	mm/n.	62 / 2	62 / 2	62 / 2	-	-
Dimensions of standard knives	mm	300 x 25 x 3	260 x 25 x 3	300 x 25 x 3	-	-
Max. stock removal	mm	3	3	3	-	-
Surfacing tables total length	mm	1200	1040	1200	-	-
Thicknessing table dimensions	mm	300 x 450	260 x 450	300 x 450	-	-
Feed speed on thicknesser	m/min	6	6	6	-	-
Min. ÷ max. working height on thicknesser	mm	3 ÷ 200	3 ÷ 200	3 ÷ 200	-	-
circular saw						
Cast iron saw-spindle moulder worktable dimensions	mm	1024 x 224	1024 x 224	-	1024 x 224	1024 x 224
Saw blade tilting		90° ÷ 45°	90° ÷ 45°	-	90° ÷ 45°	90° ÷ 45°
Max. saw blade diameter with scoring blade installed	mm	250	250	-	250	250
Max. saw blade projection from table at 90°/45°	mm	80 / 64	80 / 64	-	80 / 64	80 / 64
Squaring stroke	mm	1200	1200	-	1200	1200
Cutting width on parallel fence	mm	540	500	-	700	700
spindle moulder						
Max. useful spindle length	mm	75	75	-	75	-
Spindle moulder speeds (at 50 Hz)	rpm	5000 / 7500	5000 / 7500	-	5000 / 7500	-
Max. tool diameter when profiling	mm	160	160	-	160	
Max. diameter of tool lowered under the table at 90°	mm	145	145	-	145	
Max. tool diameter when tenoning	mm	200	200	-	200	-
other technical features						
Three-phase motors 1,8 kW (2,5 hp) 50 Hz – 2,2 kW (3 hp) 60	) Hz	S	S	S	S	S
Three-phase motors 2,2 kW (3 hp) 50 Hz – 2,6 kW (3,6 hp) 60	Hz	0	0	0	0	0
Single-phase motors 1,8 kW (2,5 hp) 50 Hz		0	0	0	0	0
Single-phase motors S1 1,8 kW (2,5 hp) 60 Hz		0	0	0	0	0
Exhaust outlets diameter	mm	120	120	120	120	120



# genius main optional devices



mobile trolley Designed to store various accessories such as: surfacing fence, squaring fence, spindle moulder fence, spindle shafts, etc.



Automatic knives clamping by means of the centrifugal force ensures safe and precise machining. The system, without fixing screws, makes knives substitution extremely fast.



#### self-centering chuck 0-16 mm "Wescott" type

The mortiser spindles can be rapidly substituted without the necessity of adjustment.



#### tenoning table and protection hood

For the tenoning operations on the spindle moulder. It consists of: - table - protection hood for tools, 200 mm diameter



#### maintenance case for "Xylent" spiralknife

#### Complete with:

- 1 cleaning/degreasing liquid bottle for the resins cleaning
- 1 set dynamometric key
- 2 bit Torx
- 10 inserts
- 5 screws
- 1 brass bristle brush to clean the spindle with mounted in inserts
- 1 steel bristle brush to clean the inserts housings





The 3 spiralknives give an exceptional finish. Reduced noise during machining provides a more comfortable working environment. It also improves the dust extraction due to the production of very small chips. Each cutter has 4 tips which can be rotated into the cutting position when worn. Therefore increasing the production life of the cutter

## **genius** main optional devices

S Standard O Option

	c 30g	c 26g	fs 30g	st 1g	sc 1g
"SCM Thundercut" Optimizer/Sequencer App	S	S	-	S	S
Tablet holder on the sliding carriage	0	0	-	0	0
"Tersa" cutter block	0	0	0	-	-
"Xylent" spiralknife cutter block with 3 series of knives	0	0	0	-	-
Maintenance case for "Xylent" spiralknife	0	0	0	-	-
Self-centering chuck 0-16 mm "Wescott" type	0	0	0	-	-
Tenoning table and protection hood	0	0	-	0	-

# PROMPT AND EXPERT TECHNICAL SUPPORT THROUGH A NETWORK OF 1000 TECHNICIANS AND AN INVENTORY OF 36,000 SPARE PARTS.

HIGHLY SPECIALISED TECHNICIANS, EFFICIENT MANAGEMENT AND 6 SPARE PARTS BRANCHES AROUND THE WORLD GUARANTEE A CLOSE, SAFE AND FFFFCTIVE TECHNICAL SUPPORT.

#### **SERVICE**

SCM provides a service that goes beyond the purchase, to guarantee the long term performance of your technological production system and peace of mind for your business.

### A COMPLETE RANGE OF AFTER-SALES SERVICES

- installation and start-up of machines, cells, lines and systems
- tailored training programs
- telephone support to reduce times and costs when machines are not working
- preventive maintenance programs to guarantee long term performance
- complete renovation of machines and plants to renew the added value of the investments
- custom upgrading to update machines and plants and meet new production requirements

#### **SPARE PARTS**

SCM Group can count on 140 spare parts professionals worldwide to meet any request with real time shipments.



#### 36.000 SPARE PARTS

Our spare parts inventory, with a value of 12 million euros, covers every single machine



#### SPARE PARTS GUARANTEED

We guarantee also hard to find parts, with 3,5 million euros invested in "critical" spare parts.



#### IMMEDIATE AVAILABILITY

Over 90% of orders received are carried out the same day thanks to the huge inventory available.



#### **6 BRANCHES AROUND THE WORLD**

The spare parts service can count on worldwide support (Rimini, Singapore, Shenzhen, Moscow, Atlanta, São Bento do Sul

woodworking technology



**500 SHIPMENTS A DAY** 

**L**scmspareparts





# THE STRONGEST WOOD TECHNOLOGIES ARE IN OUR DNA

#### SCM. A HERITAGE OF SKILLS IN A UNIQUE BRAND

Over 65 years of success gives SCM the centre stage in woodworking technology. This heritage results from bringing together the best know-how in machining and systems for wood-based manufacturing. SCM is present all over the world, brought to you by the widest distribution network in the industry.

**65+** years history

**3** main production sites in Italy

**300.000** square metres of production space

20.000 machines manufactured per year

90% export

20 foreign branches

400 agents and dealers

**500** support technicians

500 registered patents



In SCM's DNA also strength and solidity of a great Group. The SCM Group is a world leader, manufacturing industrial equipment and compared to the scale of the sc

#### SCM GROUP, A HIGHLY SKILLED TEAM EXPERT IN INDUSTRIAL MACHINES AND COMPONENTS

#### **INDUSTRIAL MACHINERY**

Stand-alone machines, integrated systems and services dedicated to processing a wide range of materials.





TECHNOLOGIES FOR PROCESSING COMPOSITE MATERIALS, ALUMINIUM PLASTIC. GLASS. STONE. METAL

#### **INDUSTRIAL COMPONENTS**

Technological components for the Group's machines and systems, for those of third-parties and the machinery industry.



PINDLES AND TECHNOLOGICAL COMPONENTS



C PANELS



MFTALWORK



CAST IRON





#### Company of the Scm Group

registered office: via Emilia, 77

47921 Rimini, Italia

T. +39 0541 700111

F. +39 0541 700232

sales office:

via Casale, 450

47826 Villa Verucchio, Rimini, Italia

T. +39 0541 674111

F. +39 0541 674274

scm@scmgroup.com

www.scmwood.com

#### Scm Industria Spa

Professional Workshop Machinery

via Valdicella, 7

47892 Gualdicciolo,

Repubblica di San Marino

scm@scmgroup.com

sales dept. Italy:

T. +378 0549 876911

1. +3/0 034/0/0/1

F. +378 0549 999604

foreign sales dept.:

T. +39 0541 674111

F. +39 0541 674274

www.scmwood.com



The motors powers in this catalogue are expressed in S6, except where otherwise specified. In this catalogue, machines are shown in CE configuration and with options. We reserve the right to modify technical specifications without prior notice, provided that such modifications do not affect safety as per CE norms.

rev.01 03/2021

Mic Studio







SCM GROUP SPA

via Casale 450 - 47826 Villa Verucchio, Rimini - Italy tel. +39 0541 674111 - fax +39 0541 674274 scm@scmgroup.com www.scmwood.com

